

Contents:

- 1. 20 Final /k/ CVC cards appropriate for articulation practice.
- 2. 10 Special game cards
- 3. Blanks to customize your own cards

Directions:

- 1. Print 2 copies each of pages 2-5 on cardstock.
- 2. Print 8 copies of page 6 on back.
- 3. Laminate for durability and cut out cards
- 4. You can add your own custom cards by printing out page 7 and draw or paste a picture on back before laminating.

Suggested uses: Children say the words as they play each card.

Quack! Go Back! Game Cards


Pick and Peek! Game Go Fish


Matching Memory game

Old Maid Drill practice

Rhyme Sort- see Rhyme pair card






















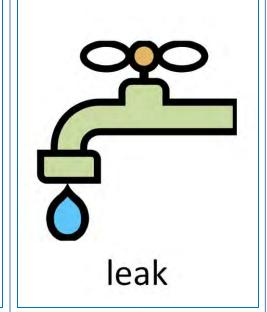

























Games to Play:
Quack! Go Back!
Pick and Peek!
or
Memory
Old Maid
Go Fish


Rhyme Pairs


kick/lick
bike/hike
cook/hook
leak/peek
sick/pick
rake/cake
lock/rock
book/cook































Created with Microsoft Office PowerPoint 2007 Clipart used with permission from Microsoft

Graphics by:
The Enlightened Elephant
http://www.teacherspayteache
rs.com/Store/The-EnlightenedElephant

Ashley Hughes









This page: Blank Cards to create your own custom Final /k/cards!	©Lisette Edgar 2013 Thank you for downloading this product at my Teachers Pay Teachers Store More Than Words. I hope you enjoy it! You may contact me at: http://www.teacherspayteachers.com/Store/More-Than-Words . Words.		